STANDBY LONG LIFE POWER

2V

80Ah

2V HIGH POWER LONG LIFE RANGE



AGM

2SB80HP-FR

Rechargeable AGM Sealed Lead Acid Battery

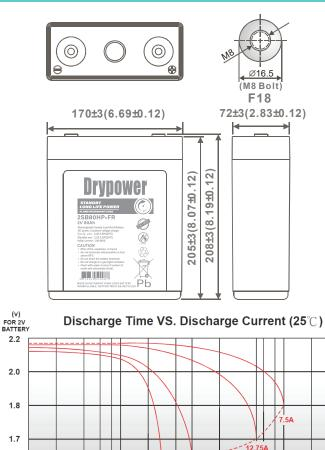
SPECIFICATIONS				
Nominal Voltage	2V			
Nominal Capacity				
20 hour rate (4.0A to 1.75V)	80Ah			
10 hour rate (7.5A to 1.80V)	75Ah			
5 hour rate (12.75A to 1.70V)	63.75Ah			
1 hour rate (45A to 1.60V)	45Ah			
1C (75A to 1.60V)	37.5Ah			
Weight	Approx. 6.4kg			
Internal Resistance (at 1KHz)	Approx. 1.5mΩ			
Maximum Discharge Current (5 secs)	450A			
Charge Methods at 25°C				
Cycle Use Charging Voltage	2.4V to 2.5V			
Coefficient -5.0mV/°C/Cell	24A			
Maximum Charging Current Standby Use	Z4A			
Float Charging Voltage Coefficient -3.0mV/°C/Cell	2.25V to 2.3V			
Operating Temperature Range				
Charge	-15°C to 40°C			
Discharge	-15°C to 50°C			
Storage	-15°C to 40°C			
Charge Retention (Shelf Life) at 20°C				
1 month	98%			
3 months	94%			
6 months	85%			
Case Material	UL94 V-0 Flame Retardant			
Termination	F18 (M8 Bolt)			
Description of Torque Value of Hardwa	re for the Terminals			
Recommended Torque Value Max. Allowable Torque Value	M8: 12 N-m (122kgf-cm) M8: 15 N-m (153kgf-cm)			
Design Life	12-15 Years (at 20°C)			
Classified as a non-spillable battery. Approved for transportation by: • Air (IATA/ICAO provision A67) • Road • Sea (per IMDG Special Provision 238)				
Barcode	9319632520987			



FLAME RETARDAN

DIMENSIONS

mm (inch)



75A 45A

20

40 60

Discharge Time

→ ←

2

6 8 10

minutes

4

2.0

1.8

1.7

1.5

1.3

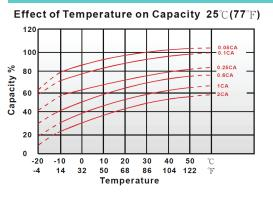
2

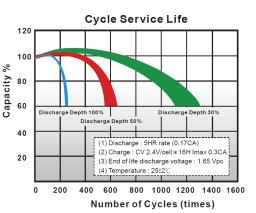
20

56810

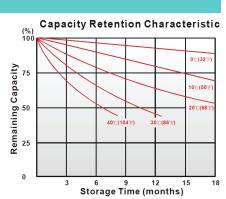
hours

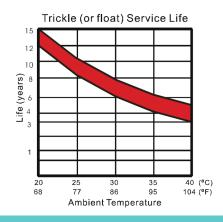
CHARACTERISTICS CHARTS





PERFORMANCE DATA





FEATURES & BENEFITS

- Industry leading 99.99% pure lead content for superior service life and dependable performance.
- Long service life to reduce maintenance and logistical costs across telecom, utilities and off-grid applications.
- Minimises sulphation with a thicker plate design and higher percentage of tin content to maximise battery standby life.
- High rate discharge capable to ensure reliable performance.
- Maintenance free technology and non-spillable design.
- Manufactured by Kung Long Battery (KLB) at facilities in Taiwan and Vietnam. KLB is a leading manufacturer and complies with relevant international quality standards including ISO9001, CE ETL9000, UL1989, OHSAS18001 and ISO17025. KLB supports Green Sustainable supply chain practices.



	End Voltage	1.85V	1.80V	1.75V	1.70V	1.65V	1.60V
ïme		1.05*	1.001	1.750	1.701	1.034	1.00 ¥
20	min	119	134	147	157	165	173
30	min	109	123	132	139	145	148
60	min	74.2	80.6	83.6	85.8	88.6	90.6
120	min	45.1	48.1	50.9	53.1	55	56.5
180	min	35	37.2	39.1	40.9	42.2	43.4
240	min	29.3	31.4	32.7	33.8	34.9	35.9
300	min	24	25.3	26.4	27.6	28.5	29.3
360	min	21	22.2	23	23.8	24.5	25.3
480	min	16.3	17.2	17.9	18.5	19	19.6
600	min	14.4	15	15.5	16	16.4	16.7
1200	min	7.42	7.79	8.12	8.44	8.75	8.9

Discharge Rates in Amperes to Various End Voltages at 25°C (77°F)							
Гime	End Voltage	1.85V	1.80V	1.75V	1.70V	1.65V	1.60V
20	min	70.9	78.5	84.7	89.3	92.7	95.4
30	min	61.6	66.2	69.8	72.2	74.3	76
60	min	35.7	39.4	42.8	44.7	46.4	47.5
120	min	22.1	24.2	25.9	27.2	28.2	29
180	min	16.2	17.8	19.1	20.1	20.9	21.5
240	min	13.3	14.4	15.3	16.1	16.7	17.1
300	min	11.8	12.7	13.3	13.8	14.1	14.4
360	min	10.90	11.5	11.9	12.2	12.4	12.6
480	min	8.59	8.97	9.29	9.48	9.65	9.78
600	min	7.31	7.55	7.74	7.91	8.03	8.12
1200	min	3.69	3.84	3.96	4.08	4.17	4.23

All data on the spec. sheet is an average value:

The tolerance range : X < 6min (+15%~–15%), 6min ≤ X < 10min (+12%~–12%), 10min ≤ X < 60min (+8%~–8%), X ≥ 60min (+5%~–5%)

Aug2020

Performance may vary depending on application. All specifications are correct at time of creation. All specifications and operation conditions contained in this datasheet are subject to change or improvement without prior notice to the user. This data is for evaluation purposes only. No guarantee is intended or implied by this data. For clarification and updated information, please contact us.